



Risk Topics

# Management Practices: Fire Protection Impairments

When business capital is invested in fire protection, it is difficult to explain any fire protection outage that allows a fire to grow unchecked and impact operations. After all, the investment was intended to provide prompt fire detection, minimize physical damage, and reduce impacts to business.

### Introduction

Over time, any fire protection system will be taken out of service for renovations, expansions, or repairs. When these outages occur, a responsible impairment management procedure is essential. The impairment procedures should:

- Minimize the impairment extent
- Minimize the impairment duration
- Minimize the potential sources of fire

This document highlights the property conservation responsibilities of those who manage fire protection impairments. Additional responsibilities beyond property protection are outside the scope of this document.

### Discussion

The Zurich Fire Protection Impairment Program was developed to support customer efforts managing fire system outages. The program is intended to safeguard investments in fixed fire protection by verifying fixed fire protection system outages are:

- Limited to the smallest area possible
- Limited to the shortest duration possible
- Accompanied by appropriate precautions

This guide will explain:

- How to implement an impairment program
- How to manage impairments
- How to report impairments to Zurich

#### What is an impairment?

A fire protection impairment is the shutdown of any fixed fire protection system including:

- Automatic sprinklers
- Underground fire mains
- Fire hydrants
- Fire pumps
- Fire protection water storage tanks, cisterns, or reservoirs
- Public water systems supplying fire hydrants or fire systems
- Special fire extinguishing systems (e.g. foam, carbon dioxide, FM200, dry chemical, or wet chemical)
- Fire alarm systems



## What are the three types of impairments?

#### Planned impairments

A planned impairment occurs when all or part of a fire protection system is shut down for activities such as maintenance, renovation or construction. These are scheduled events that allow for careful planning. The needed materials and personnel to expedite the outage should be on site before any work begins. All appropriate precautions should be implemented before and during the outage. For planned impairments, provide notification to Zurich before work begins.

#### **Emergency impairments**

An emergency impairment occurs when an accident or unforeseen event leads to an unplanned fire system outage. Protection must be shutdown suddenly. Having an established impairment program in place will help manage these unexpected situations. For emergency impairments, summon appropriate aid, control the emergency, establish appropriate precautions, and notify Zurich once the emergency is under control.

#### Hidden impairment

A hidden impairment is a fire system outage that exists without the knowledge of those responsible to keep fire protection systems in service. A hidden impairment may occur as a result of a system fault or failure, an unintended action by unauthorized personnel, or a malicious act. Hidden impairments are often discovered through periodic fire system inspections or testing.

## Why should impairments be reported to Zurich?

Reporting impairments allows Zurich to:

- Understand the magnitude of an outage and the degree of increased risk presented by an outage
- Review precautions and offer guidance on additional precautions
- Provide follow-up and reminders of outages that should be back in service

Impairments can be reported to Zurich using our online system (see Appendix).



### Guidance

Establish a formal impairment program. For all impairments – whether planned, emergency, or hidden – include actions to implement appropriate precautions and to report impairments to Zurich.

#### Establish an impairment program

Establish a written impairment program using a format similar to other management directed programs used at the location or within the organization.

Clearly convey management's expectations that the supervision of impairments include:

- Appropriate precautions
- Reporting to Zurich

Impairments can be reported to Zurich using our online system (see Appendix).

#### Impairment precautions

Precautions include actions to consider before work begins on a planned impairment as well as action to consider while work is underway on any impairment. Additional precautions are needed to address emergency and hidden impairments as they are not planned.



## Precautions before work begins – Measures for planned impairments

- 1. Eliminate ignition sources. For example:
  - a) Prohibit hot work such as cutting and welding in the impaired area.
  - b) Prohibit smoking in the impaired area.
- 2. Control combustible and hazardous materials
  - a) Plan work during idle hours.
  - b) Shut down hazardous processes and verify good housekeeping in the impaired area.
- 3. Issue Fire System Work Permits
  - a) Notify Zurich of the impairment using our online system. Print your impairment notification record to serve as the Fire System Work Permit (see Appendix).
  - b) Notify others as appropriate such as the fire alarm company or public fire service. Also notify others such as building owners or building tenants who may be affected by the impairment.
  - c) Attach the permit to the impaired fire protection equipment.
  - d) Use a copy of the permit, or other effective means, as an outage follow-up reminder.
- 4. Allow for prompt fire detection
  - a) Provide a continuous fire watch in the impaired area.
- 5. Allow for prompt human intervention
  - a) Verify portable fire extinguishers or small hoses are available in the impaired area.
  - b) Station a fire watch in the impaired areas.
  - c) Station someone at or near closed sprinkler control valves. They should be prepared to quickly reopen the valve if fire is discovered.
  - d) Equip the fire watch with means to quickly report fires to appropriate authorities.

- 6. Plan to limit impairment extent
  - a) For automatic sprinklers, consider capping or plugging piping so that as much of the system as possible can be placed back in service during the outage.
  - b) For underground fire mains, use sectional control valves to limit the impact of the outage.
- 7. Plan temporary protection
  - a) Back feed main drains at impaired systems using hoses from unaffected fire hydrants.
  - b) Back feed fire department connections at impaired systems using hoses from unaffected fire hydrants.
- 8. Plan to expedite work
  - a) Verify all needed tools, equipment, and materials are in the work area.
  - b) Verify all needed workers are available when needed.
- 9. Reduce potential for unwanted alarm signals
  - a) Notify the fire alarm company of the impairment to avoid transmission of unwanted alarms.
  - b) Notify the fire brigade or fire department.



### Precautions after work begins – all impairments

- 1. Expedite the work
  - a) Work continuously until done.
- 2. Limit impairment duration
  - a) Restore protection during any extended idle periods such as overnight or over weekends.
  - b) For major renovations where combustibles will not be present, cap sprinkler piping in the work area and restore protection in all surrounding areas.

## Precautions for emergency impairments – Additional measures

- 1. Manage the emergency
  - a) Summon appropriate emergency resources to control the emergency.
  - b) Isolate operating fire systems once the emergency is controlled.
- 2. Manage the impairments
  - a) Identify the extent of the impairment(s).
  - b) Post a fire watch in all impaired areas.
  - c) Take action to limit the extent of the impairment(s).

- d) Take action to limit the duration of the impairment(s).
- e) Review and implement appropriate measures from the **Precautions** before work begins.
- f) Notify Zurich of the impairment using our online system. Print your impairment notification record to serve as the Fire System Work Permit (see Appendix).
- g) Attach the permit to the impaired fire protection equipment.

### Precautions for hidden impairments – Additional measures

- 1. Manage the impairment
  - a) Immediately assess the condition of the impaired system.
  - b) Work continuously to restore it to full service as quickly as possible.
  - Review and implement appropriate measures from the Precautions before work begins.
  - d) Notify Zurich of the impairment using our online system (see Appendix).

- 2. Investigate the cause
  - a) Investigate to identify the time, date, and cause of the hidden impairment.
  - b) Discuss all findings with your Zurich Account Team.
  - c) Consider actions to reduce the potential for similar future occurrences.

## Restoration – Measures once the impairment is back in service

- 1. The impairment authorizer verifies the impairment is restored.
- 2. Zurich is notified of the impairment restoration (see Appendix).
- Others, such as the fire alarm company or public fire service, are notified of the restoration.
- 4. The impairment notification and restoration records are filed.

#### Impairment reporting to Zurich

Report all impairments to fixed fire protection to Zurich regardless of extent or duration. Impairments can be reported to Zurich online (see Appendix).

### Conclusion

Protect your investment in fixed fire protection systems. Adopt and implement the Zurich Fire Protection Impairment program; limit the number, extent, and duration of impairments; apply appropriate precautions during impairments; and notify Zurich of all impairments.

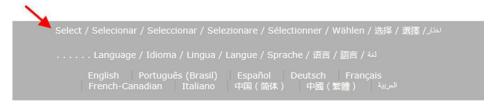
Support is available on our website <a href="https://esolutions.zurichna.com/s3/Impairment-Reporting">https://esolutions.zurichna.com/s3/Impairment-Reporting</a> and through your Zurich Account Team.

### Appendix: Zurich Impairment Notification Online

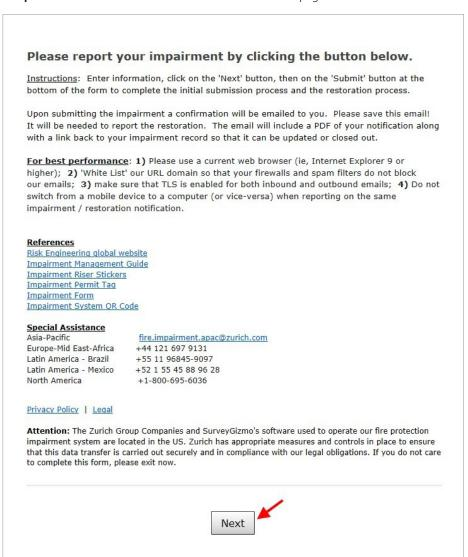
The Zurich Fire Protection Impairment Program can be accessed for online impairment reporting as shown in the following sequence of steps from either a **mobile device (at the location of the impairment)** or a computer.

**Step 1**: Go to https://esolutions.zurichna.com/s3/Impairment-Reporting

**Step 2**: Click 'Select another language' at the top of the page, then click on the desired language.



**Step 3**: Click on the "Next" button at the bottom of the page to continue.

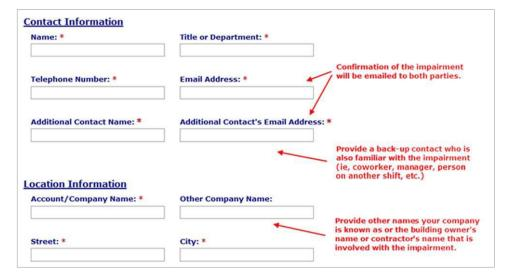


**Note**: The Reference section includes links to the Zurich Risk Engineering website and this Risktopic document to help support your Fire Protection Impairment program.

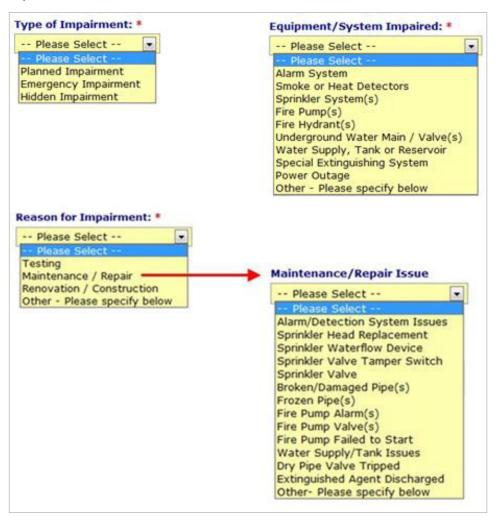
In addition, contact information is provided should you have trouble reporting your impairment online.

**Step 4**: Complete the impairment form. Information is required in fields marked by a \*.

**Note**: Please be aware of the following fields when completing the form:



#### **Impairment Information**



Precautions Taken: (check all that apply) *
Hot work prohibited
Smoking controlled
Hazardous operations shutdown
Fire watch provided
Fire extinguishers / small hoses available
Alarm monitoring station notified
Fire department / brigade notified
Emergency procedures reviewed
Impairment limited to smallest area possible
Smoke detection or sprinklers remain in service
Work preformed during idle period
Work continuously until protection is restored
Other - Please specify in comments box below

**Step 5**: Upon completing the form, the following print options are available:

- a) To print the report as shown, go to the Menu Bar at the top of the screen, click on File, then Print.
- b) To print the report on a single page (in English), click on the "Next" button at the bottom of the page to advance to the Preview page, then click on the "print" button.
- c) Wait until the report is emailed to you to print it, as noted below.

If options A or C are selected, click on the "Next" button at the bottom of the page.

To continue, click the "Submit" button at the bottom of the page.



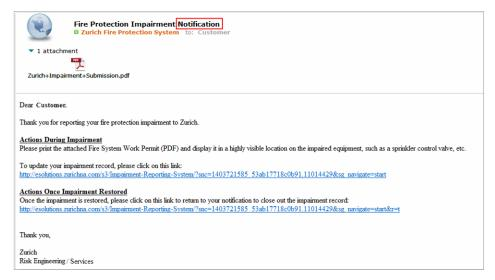
**Step 6**: A message will appear providing you an opportunity to report another impairment. Exit the system if you are finished.



**Step 7**: Confirmation of the impairment will be sent to your email address (and the additional contact).

The email will include a PDF of your impairment record, which can serve as the Fire System Work Permit. Print it and place in a protective covering, then attached it to the impaired fire protection equipment.

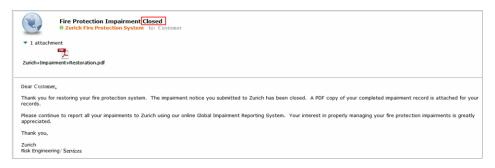
The email will also include two links to take you back to your impairment record. One link is for updating the impairment record, if needed, (ie, change of date) and the other link is to report the restoration.



**Step 8**: Once the impairment is restored, use the second link in the confirmation email to return to your impairment record to report the restoration. Enter the information, and then click the "Submit" button at the bottom of the form. Close out of the system if you are finished or click on the link to enter another impairment, as shown in Step 6.



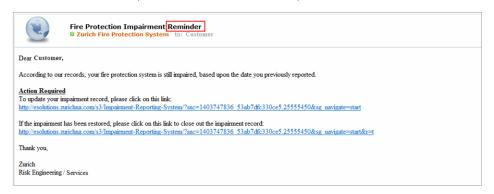
**Step 9**: Confirmation of the restoration will be sent to your email address (and the additional contact, if provided). The email will include a PDF of your impairment record, which should be saved for future reference.



**Step 10**: Should the restoration not be reported, a reminder of the impairment will be sent to your email address (and the additional contact) 24 hours after the 'estimated date and time of the restoration' that was recorded in the system.



The email will include two links to take you back to your impairment record. One link is for updating the impairment record (ie, change of date) and the other link is to report the restoration. Once the impairment is restored, follow Steps 8 & 9.



April 2020

The Zurich Services Corporation Risk Engineering 1299 Zurich Way Schaumburg, Illinois 60196-1056 800 982 5964 www.zurichna.com

The information in this publication was compiled from sources believed to be reliable for informational purposes only. All sample policies and procedures herein should serve as a guideline, which you can use to create your own policies and procedures. We trust that you will customize these samples to reflect your own operations and believe that these samples may serve as a helpful platform for this endeavor. Any and all information contained herein is not intended to constitute advice (particularly not legal advice). Accordingly, persons requiring advice should consult independent advisors when developing programs and policies. We do not guarantee the accuracy of this information or any results and further assume no liability in connection with this publication and sample policies and procedures, including any information, methods or safety suggestions contained herein. We undertake no obligation to publicly update or revise any of this information, whether to reflect new information, future developments, events or circumstances or otherwise. We provide links to other sites that we believe may be useful or informative. These links to third party sites or information are not intended as, and should not be interpreted by you as constituting or implying our endorsement or recommendation of the third party information, products or services found there. We do not maintain or control those sites and, accordingly, make no guarantee concerning the accuracy, reliability or currency of the information found there. We make no representation that materials found on those sites are available for use. Moreover, Zurich reminds you that this cannot be assumed to contain every acceptable safety and compliance procedure or that additional procedures might not be appropriate under the circumstances. The subject matter of this publication is not tied to any specific insurance product nor will adopting these policies and procedures ensure coverage under any insurance policy. Risk Engineering services are provided by The Zurich Serv

© 2020 The Zurich Services Corporation. All rights reserved.

This material is authored by sources external to SUITELIFE Underwriting Managers and its accuracy, completeness and relevance has not been independently verified by SUITELIFE Underwriting Managers. The information is provided "as is" and without warranty of any kind. This article is intended for information purposes only and is not a substitute for professional advice. If you have questions, please review with your licensed insurance professional.

SUITELIFE Underwriting Managers is a series of RSG Underwriting Managers, LLC. RSG Underwriting Managers is a Delaware Series limited liability company and a subsidiary of Ryan Specialty Group, LLC, specializing in underwriting management and other services for insurance products distributed through agents and brokers. Some products may not be available in all states or may be available only from surplus lines insurers. In California: RSG Insurance Services, LLC License #0E50879. © 2020 Ryan Specialty Group, LLC.

